Appendix G Air Quality Monitoring Results

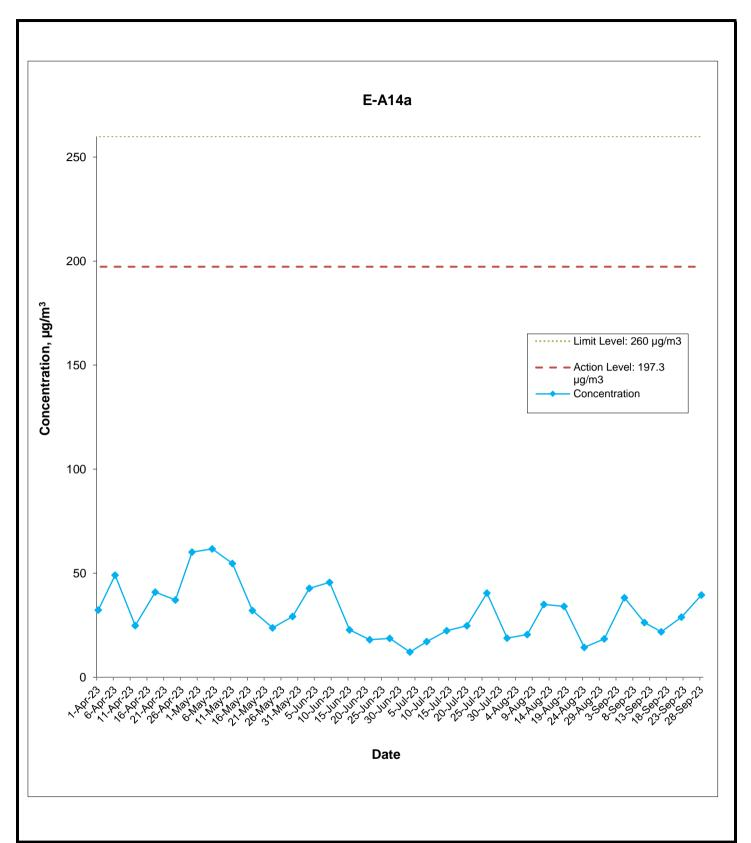
24-hour TSP Monitoring Results at Station E-A14a (Block B, Merit Industrial Centre)

	Weather	Air	Atmospheric	eric Flow Rate (m³/min.)		Av. flow	Total vol.	Filter Weight (g)		Particulate	Elapse Time		Sampling	Conc.
Date	Condition	Temp. (°C)	Pressure (hPa)	Initial	Final	(m³/min)	(m <sup>3</sup> )	Initial	Final	weight(g)	Initial	Final	Time(hrs.)	(µg/m³)
5-Sep-23	Sunny	29.1	1003.6	1.33	1.33	1.33	1921.0	2.7551	2.8285	0.0734	14730.06	14754.06	24.00	38.2
11-Sep-23	Cloudy	26.5	1007.3	1.33	1.33	1.33	1921.0	2.7377	2.7883	0.0506	14754.06	14778.06	24.00	26.3
16-Sep-23	Sunny	27.1	1011.1	1.33	1.33	1.33	1921.0	2.7325	2.7745	0.0420	14778.06	14802.06	24.00	21.9
22-Sep-23	Sunny	30.2	1010.4	1.33	1.33	1.33	1921.0	2.7502	2.8058	0.0556	14802.06	14826.06	24.00	28.9
28-Sep-23	Sunny	30.3	1011.6	1.33	1.33	1.33	1921.0	2.7525	2.8285	0.0760	14826.06	14850.06	24.00	39.6
													Average	31.0
													Minimum	21.9
													Maximum	39.6

# **Appendix G Air Quality Monitoring Results**

#### 1-hour TSP Monitoring Results at Station E-A14a (Block B, Merit Industrial Centre)

	Start		1st Hour	2nd Hour	3rd Hour
	Time	Weather	Conc.	Conc.	Conc.
Date			(µg/m³)	(µg/m³)	(µg/m³)
5-Sep-23	13:00	Sunny	59.2	60.2	61.4
11-Sep-23	13:00	Cloudy	62.1	61.8	60.7
16-Sep-23	13:00	Sunny	60.5	62.5	63.1
22-Sep-23	13:10	Sunny	61.1	62.5	63.2
28-Sep-23	13:10	Sunny	62.2	63.7	64.2
				Average	61.9
				Min	59.2
				Max	64.2



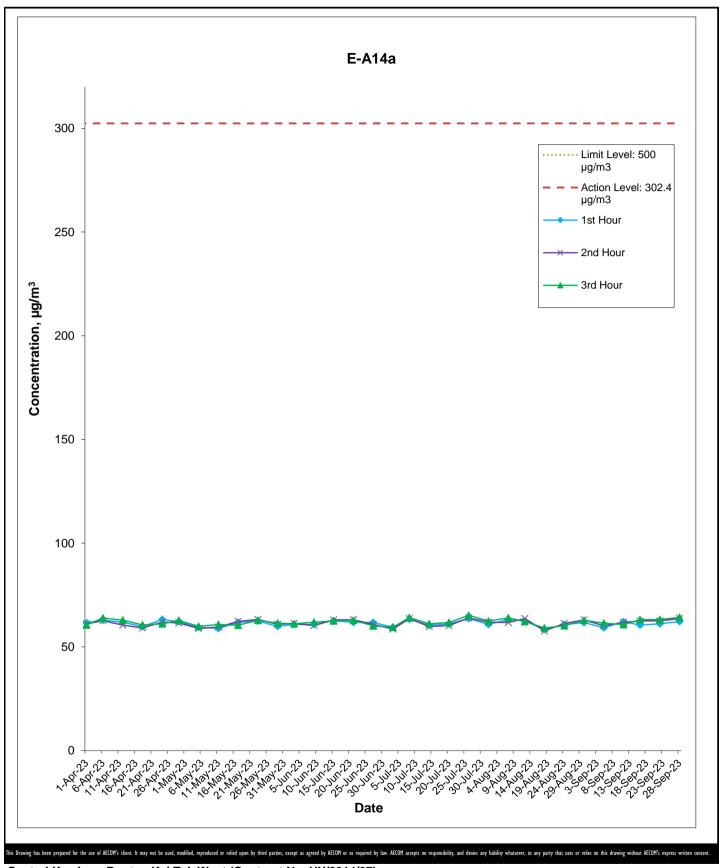
This Drawing has been prepared for the use of AECOM's client. It may not be used, modified, reproduced or relied upon by third parties, except as agreed by AECOM or as required by law. AECOM accepts no responsibility, and denies any liability whatsover, to any party that uses or relies on this drawing without AECOM's express written consent.

Central Kowloon Route - Kai Tak West (Contract No. HY/2014/07)

**AECOM** 

Graphical Presentation of Impact 24-hour TSP Monitoring Results

Date: October 2023 Appendix G

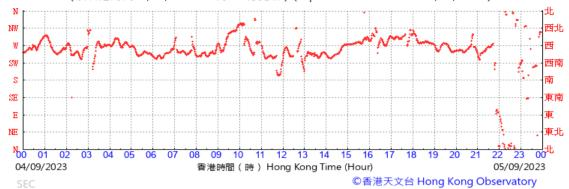


Central Kowloon Route - Kai Tak West (Contract No. HY/2014/07)

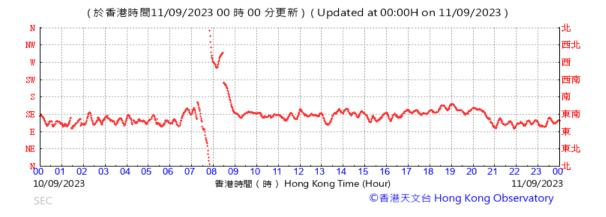


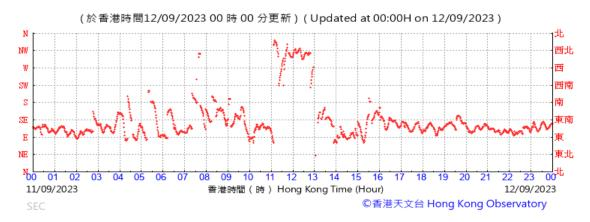
## Data of Wind Direction Extracted from Kai Tak Wind Station of the Hong Kong Observatory September 2023

(於香港時間05/09/2023 00 時 00 分更新) (Updated at 00:00H on 05/09/2023)



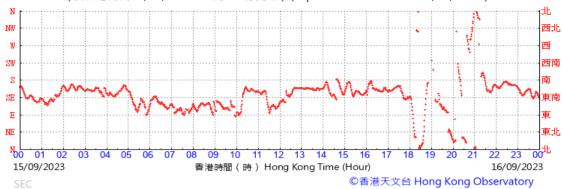




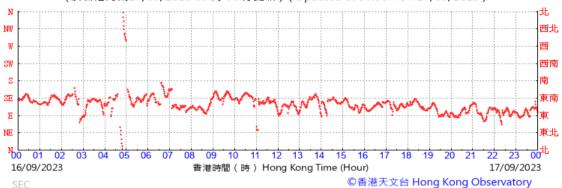


## Data of Wind Direction Extracted from Kai Tak Wind Station of the Hong Kong Observatory September 2023

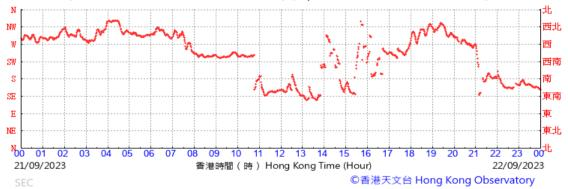
(於香港時間16/09/2023 00 時 00 分更新) (Updated at 00:00H on 16/09/2023)



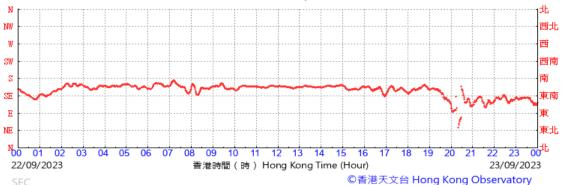
(於香港時間17/09/2023 00 時 00 分更新) (Updated at 00:00H on 17/09/2023)



(於香港時間22/09/2023 00 時 00 分更新 ) (Updated at 00:00H on 22/09/2023)

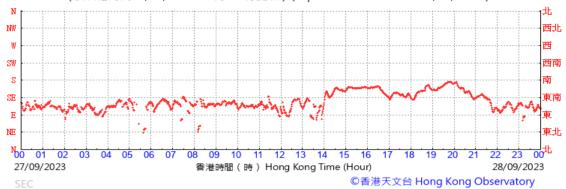


(於香港時間23/09/2023 00 時 00 分更新) (Updated at 00:00H on 23/09/2023)

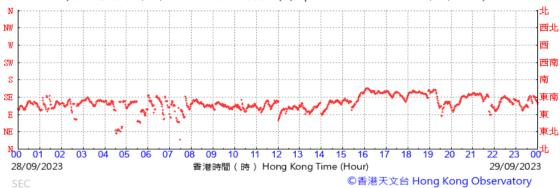


## Data of Wind Direction Extracted from Kai Tak Wind Station of the Hong Kong Observatory September 2023

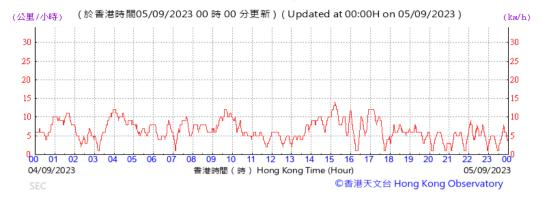
(於香港時間28/09/2023 00 時 00 分更新) (Updated at 00:00H on 28/09/2023)



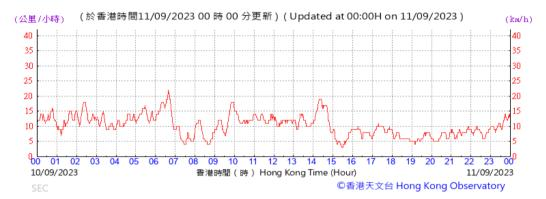
(於香港時間29/09/2023 00 時 00 分更新) (Updated at 00:00H on 29/09/2023)



#### Data of Wind Speed Extracted from Kai Tak Wind Station of the Hong Kong Observatory September 2023

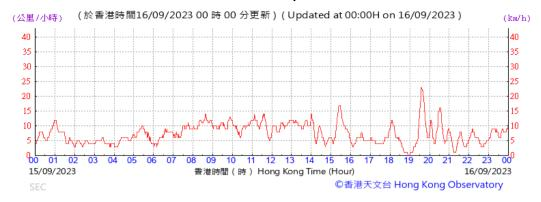


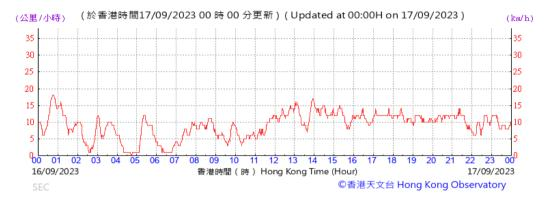


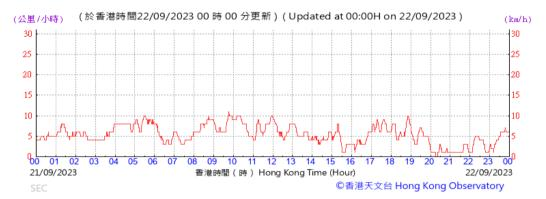




#### Data of Wind Speed Extracted from Kai Tak Wind Station of the Hong Kong Observatory September 2023









### Data of Wind Speed Extracted from Kai Tak Wind Station of the Hong Kong Observatory September 2023



